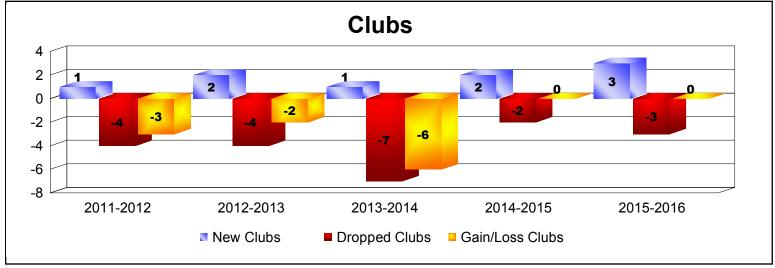
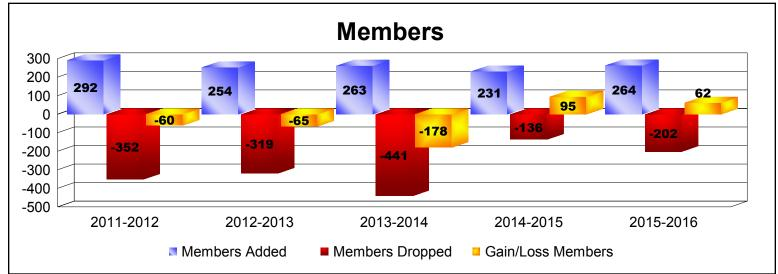
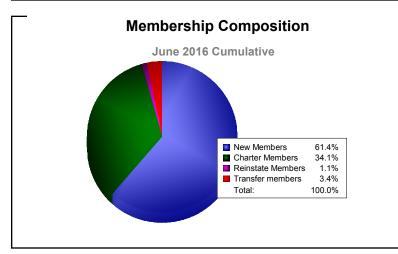
District 4 L3

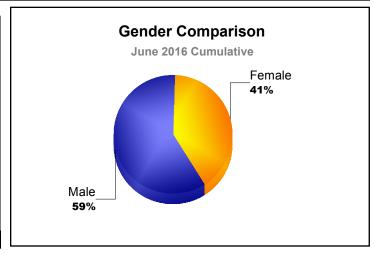
As of June 2016 Cumulative

Year	New Clubs	Dropped Clubs	Gain/ Loss Clubs	New Members	Charter Members	Reinstate Members	Transfer Members	Total Member Added	Total Members Dropped	Gain/ Loss Members
2011-2012	1	-4	-3	217	23	45	7	292	-352	-60
2012-2013	2	-4	-2	147	92	6	9	254	-319	-65
2013-2014	1	-7	-6	132	36	85	10	263	-441	-178
2014-2015	2	-2	0	159	61	10	1	231	-136	95
2015-2016	3	-3	0	162	90	3	9	264	-202	62
Average	2	-4	-2	163	60	30	7	261	-290	-29









MBR0065 Page 1 of 1 9/15/2016 10:41:04AM